

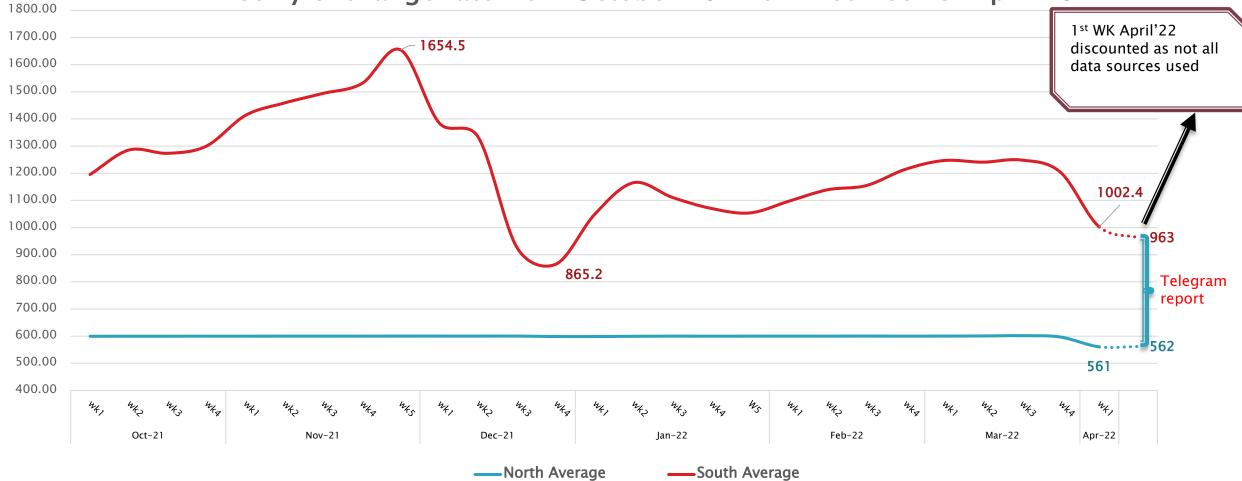
## **Review of Minimum Food basket** FSAC TWG- 17<sup>th</sup> April 2022

# **Evolution**

Exchange rate



#### Weekly exchange rate from October 2021 till first week of April 2022





## **Options for applicable exchange rate**

### March Average

- IRG: Approx. 1YER to US\$1,231
- SBA: Approx. 1YER to US\$600

### Jan-March Average

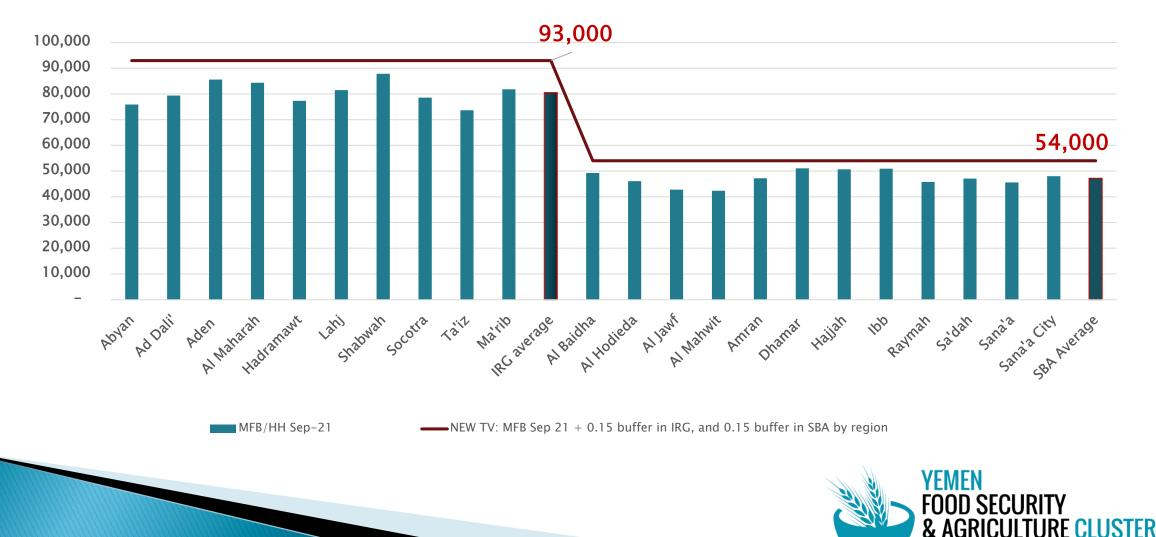
- IRG: Approx. 1YER to US\$1,154
- SBA: Approx. 1YER to US\$600



## **Evolution** The previous two revisions



### Transfer value incl. 15% buffer on top of Sep '21 average prices



MFB costs September 2021 and NEW TV YER/HH

# Proposed new transfer value incl. 15% buffer on top of Nov '21 average prices: NOT IMPLEMENTED



MFB costs November 2021 and NEW TV YER/HH

MFB/HH Nov-21

-----New TV with 15% buffer

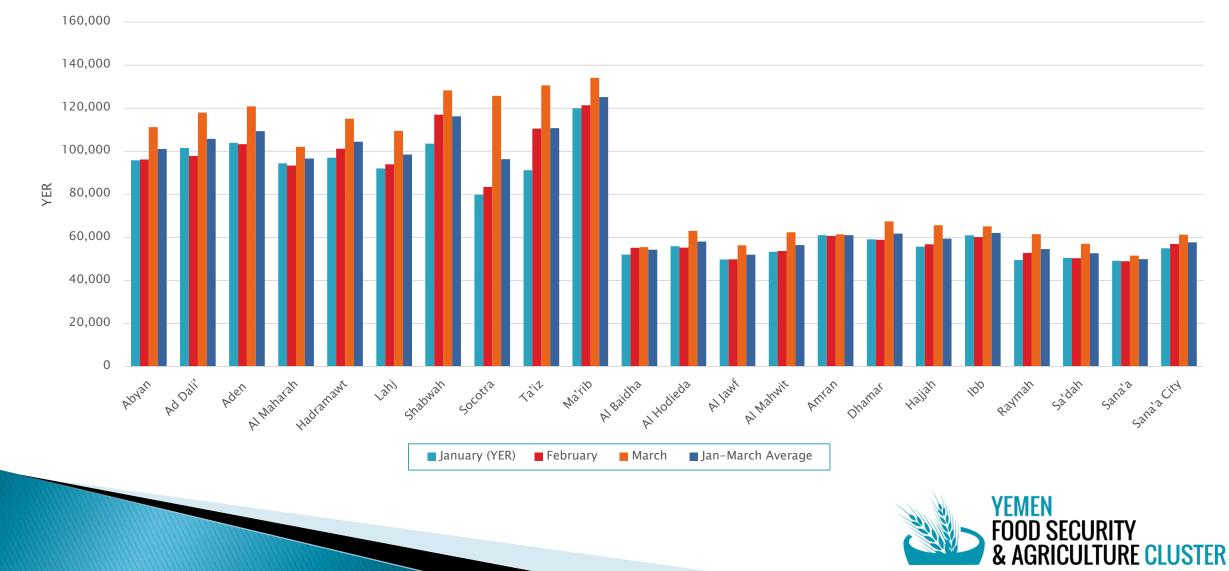


# Analysis and Proposal based on Jan-March 2022 prices



### MFB by Governorate Jan-March 2022

MFB 7hh members (YER) by Governorate



### Options for transfer value: WITH and WITHOUT 10% buffer on top of Jan-March '22 average prices

Comparing Gov Average with AOC MFB with&without 10% buffer



#### Options for transfer value: WITH and WITHOUT 15% buffer on top of Jan-March '22 average prices

Comparing Gov Average with AOC MFB with&without 15% buffer



### Proposed new transfer value inc. buffer on top of Jan-March '22 average prices

With 10% buffer

With 15% buffer

### IRG: YER 117,101 (h/h of 7) SBA: YER 62,316 (h/h of 7)

### IRG: YER 122,424 (h/h of 7) SBA: YER 65,148 (h/h of 7)



# **THANK YOU!**



