

Food Security & Livelihoods Cluster


Strengthening Humanitarian Response

5Ws QUICK GUIDE



Food Security and Livelihoods Cluster South Sudan-Guidance for the 5Ws template for 2020

5Ws is
DIRECTLY
linked to
cluster
objectives
from HRP



Cluster Objectives	Type of Activities	Indicator	Modality	Conditionality	Counting
Objective 1: Provide food assistance	 Unconditional General Food Distribution (UGFD) Provision of feedback & complaint mechanism 	Number of beneficiaries reached Quantity of food assistance distributed (tonnage)	Food	Unconditional	Individuals
	 Food for Assets (FFA) Provision of feedback & complaint mechanism 	Number of beneficiaries Reached with conditional food assistance Quantity of food assistance distributed (tonnage)	Food	Conditional	Individuals
	 Unconditional Cash/ Voucher food assistance Provision of feedback & complaint mechanism 	Number of beneficiaries reached Total cash value	Cash/Voucher	Unconditional	Individuals
	 Cash for Assets Conditional Cash Transfers Provision of feedback & complaint mechanism 	Number of beneficiaries reached with conditional cash/vouchers Total cash value	Cash/Voucher	Conditional	Individuals
Objective 2: Enhance emergency food production	 Distribution of agricultural inputs (CK, VK & FK) Seed Fairs Distribution of Rapid Response Kits Livestock vaccination Livestock treatment Animal Restocking Provision of feedback & complaint mechanism 	Number of HH receiving agricultural inputs/ vegetable & fishing kits Quantity of food produced Number of animals vaccinated Number of animals treated	Inputs Vouchers	Unconditional/Conditional	HH HH Animals Animals
	Setting up of Kitchen gardens	Number of Backyard Kitchen gardens set up		N/A	НН
Objective 3: Training	Agricultural Vocational Trainings Community Animal Health Workers (CAHW) Demo Plots Farmer Field Schools (FFS) Village Savings/Loans Associations & Small Grants FAW training Income Generation Training Value Chain Training Pest & Disease Management Training Post-Harvest Management Training Nutritional Backyard Kitchen Garden Training Provision of feedback & complaint mechanism	Number of HHs receiving good agricultural practice and nutrition messaging and awareness Number of Community Nutrition Volunteers trained	Training	N/A	Individuals (CAHW can be measured by the catchment area population) Individuals

Version: January 21, 2020

VERY BASIC PROJECT CYCLE

BENEFICIARY SELECTION / REGISTRATION

MONITORING & EVALUATION

IMPLEMENTATION

5Ws collects data on activities

5Ws

FOCUS ON <u>ACTIVITES</u>

NOT PROJECTS

WHO

	V	Vho	
Select from the drop down*	Select from the drop down*	Select from the drop down	*
*if your ORGANISATION/D		NER are not on the list please e-mail	
Donor	Reporting Organization Name	Implementing Partner Na	me
		▼	
	ACT Alliance / Christian Aid		
	ACT Alliance / DanChurchAid		
	ACT Alliance / Finn Church Aid ACT Alliance / Lutheran World F	ederation	
	ACT Alliance / Norwegian Churc		
	Action Africa Help International		
	Action Against Hunger		
	Action for Development		
	Action for Peace and Developm		
	Action for Sustainable Improven Actions for Rapid Development	nent and Management Organization	
	Actions for Napid Development	Allieu	

Select from the drop down menu, the name of your donor, your organization and an implementing partner if applicable.



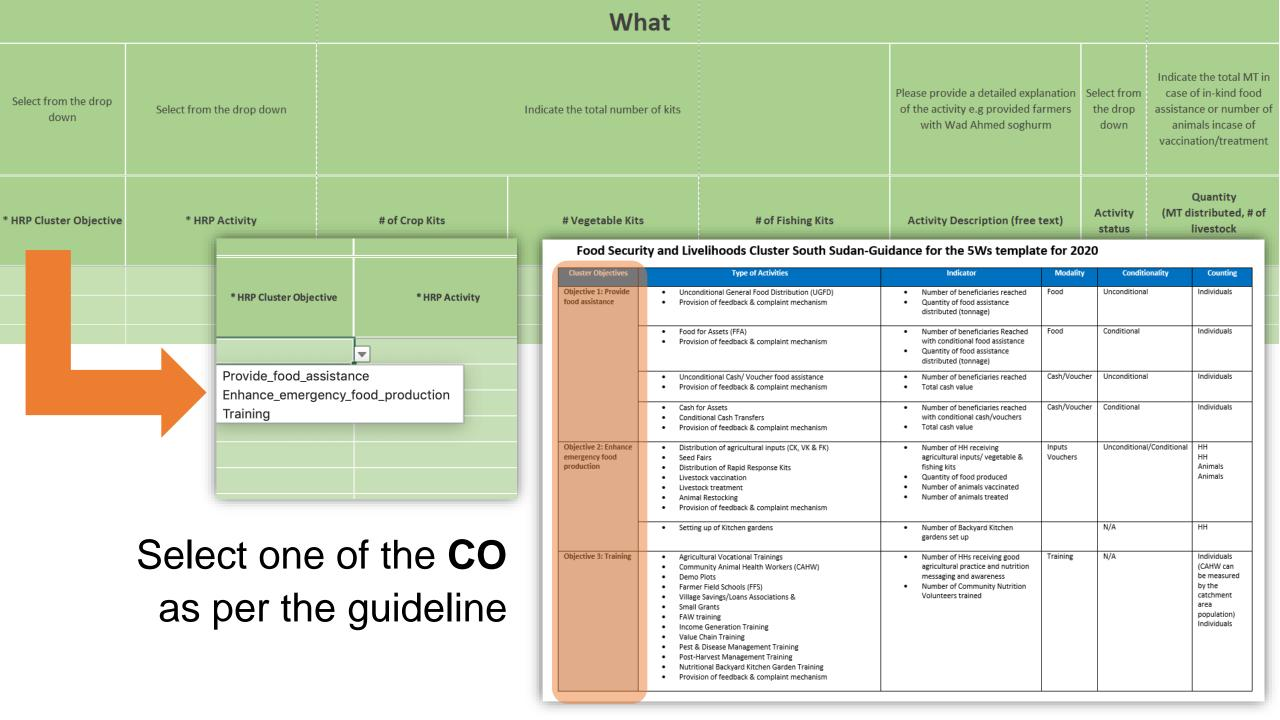


If your organization, donor or implementing partner are not on the list, please send and e-mail to:

fslc.southsudan@gmail.com

WHAT

			What				
Select from the drop down	Select from the drop down		Indicate the total number of kits		Please provide a detailed explanation of the activity e.g provided farmers with Wad Ahmed soghurm	Select from the drop down	Indicate the total MT in case of in-kind food assistance or number of animals incase of vaccination/treatment
* HRP Cluster Objective	* HRP Activity	# of Crop Kits	# Vegetable Kits	# of Fishing Kits	Activity Description (free text)	Activity status	Quantity (MT distributed, # of livestock treated/vaccinated)

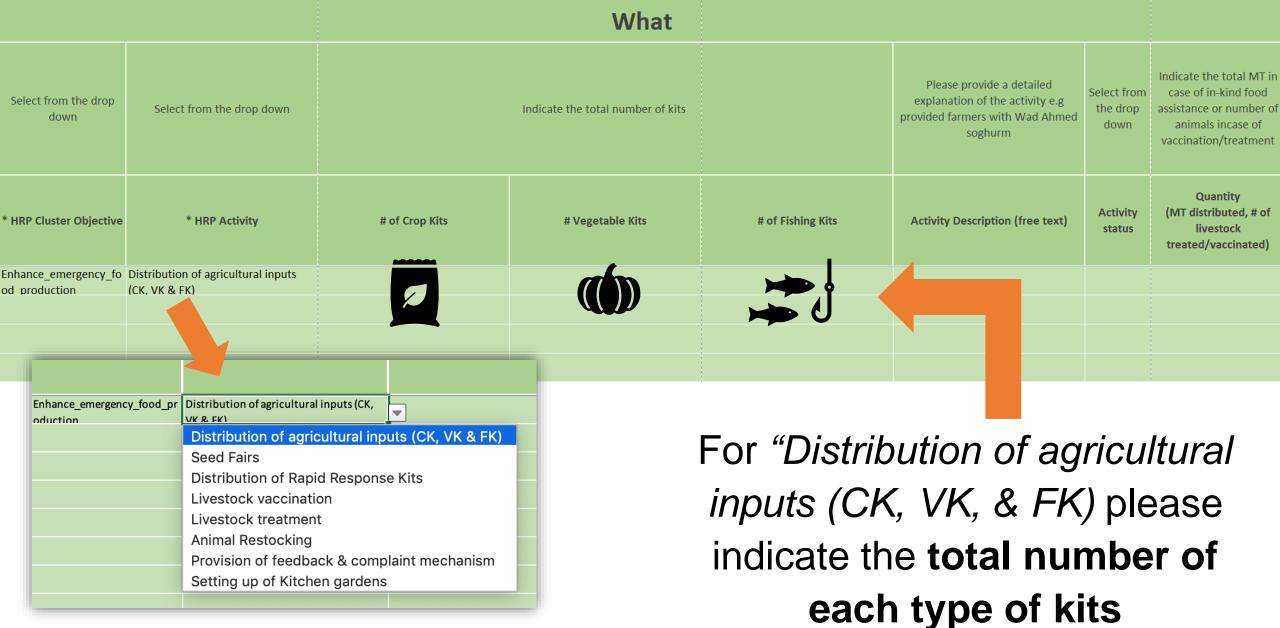


What Indicate the total MT in Please provide a detailed explanation Select from case of in-kind food Select from the drop of the activity e.g provided farmers Select from the drop down Indicate the total number of kits the drop assistance or number of down with Wad Ahmed soghurm animals incase of down vaccination/treatment Quantity Activity (MT distributed, # of **Activity Description (free text)** * HRP Cluster Objective * HRP Activity # of Crop Kits # Vegetable Kits # of Fishing Kits livestock status treated/vaccinated) Food Security and Livelihoods Cluster South Sudan-Guidance for the 5Ws template for 2020 **Cluster Objectives** Indicator Objective 1: Provide Unconditional Unconditional General Food Distribution (UGFD) Number of beneficiaries reached Individuals food assistance Provision of feedback & complaint mechanism Quantity of food assistance distributed (tonnage) **RP Cluster Objective** * HRP Activity # of Crop Kits Food for Assets (FFA) Number of beneficiaries Reached Food Conditional Individuals with conditional food assistance Provision of feedback & complaint mechanism Quantity of food assistance distributed (tonnage) ce_emergency_food_pr Unconditional Cash/ Voucher food assistance Cash/Voucher Unconditional Individuals Number of beneficiaries reached Provision of feedback & complaint mechanism Total cash value Distribution of agricultural inputs (CK, VK & FK) Conditional Cash/Voucher Individuals Cash for Assets Number of beneficiaries reached Seed Fairs with conditional cash/vouchers Conditional Cash Transfers Provision of feedback & complaint mechanism Total cash value Distribution of Rapid Response Kits Objective 2: Enhance Distribution of agricultural inputs (CK, VK & FK) Number of HH receiving Unconditional/Conditional Livestock vaccination emergency food agricultural inputs/ vegetable & Vouchers production Animals fishing kits Livestock treatment Distribution of Rapid Response Kits Animals Quantity of food produced Livestock vaccination Number of animals vaccinated Animal Restocking Livestock treatment Number of animals treated Provision of feedback & complaint mechanism · Provision of feedback & complaint mechanism Setting up of Kitchen gardens · Setting up of Kitchen gardens Number of Backyard Kitchen gardens set up Objective 3: Training Agricultural Vocational Trainings Number of HHs receiving good Training Individuals Community Animal Health Workers (CAHW) agricultural practice and nutrition messaging and awareness he measured Farmer Field Schools (FFS) Number of Community Nutrition hy the Volunteers trained catchment Village Savings/Loans Associations & Select TYPE OF ACTIVITY area Small Grants population) FAW training Individuals Income Generation Training

Pest & Disease Management Training Post-Harvest Management Training

Nutritional Backyard Kitchen Garden Training
 Provision of feedback & complaint mechanism

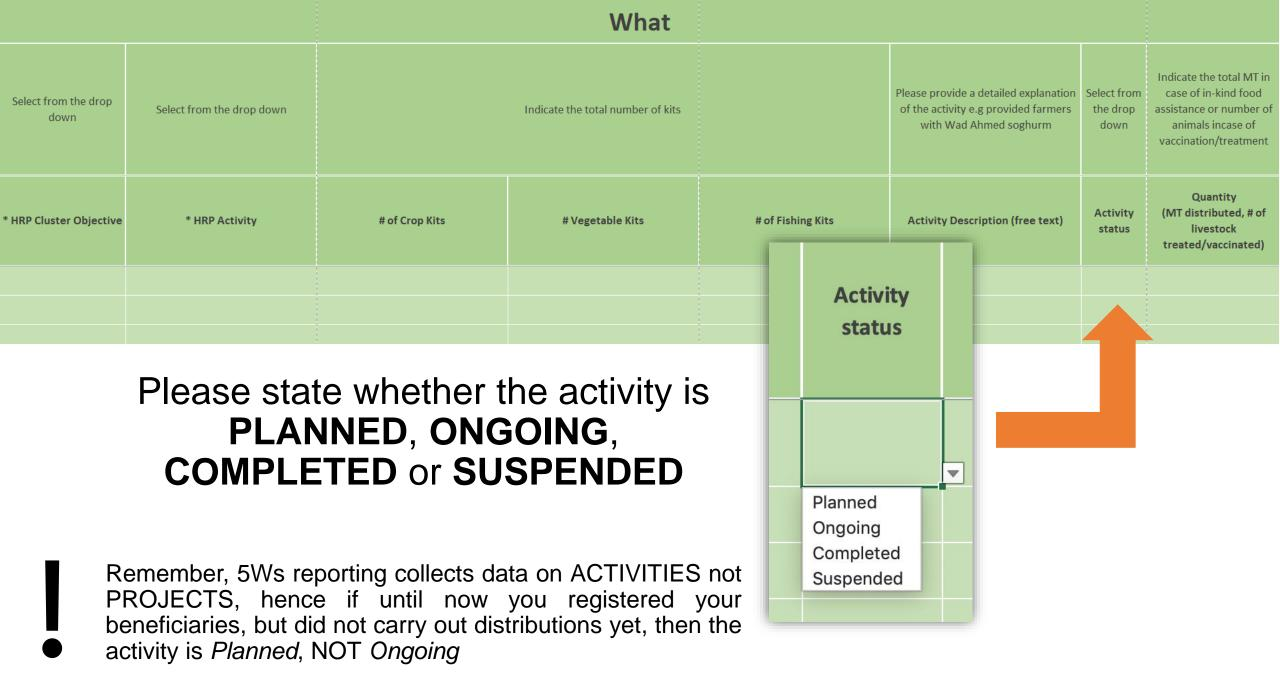
Select TYPE OF ACTIVITY corresponding to given CO




			What				
Select from the drop down	Select from the drop down		Indicate the total number of kits		Please provide a detailed explanation of the activity e.g provided farmers with Wad Ahmed soghurm		Indicate the total MT in case of in-kind food assistance or number of animals incase of vaccination/treatment
* HRP Cluster Objective	* HRP Activity	# of Crop Kits	# Vegetable Kits	# of Fishing Kits	Activity Description (free text)	Activity status	Quantity (MT distributed, # of livestock treated/vaccinated)
	A y						
			Provide a E	RRIFF			



Provide a **BRIEF DESCRIPTION** of the activities conducted



			What				
Select from the drop down	Select from the drop down		Indicate the total number of kits		Please provide a detailed explanation of the activity e.g provided farmers with Wad Ahmed soghurm		Indicate the total MT in case of in-kind food assistance or number of animals incase of vaccination/treatment
* HRP Cluster Objective	* HRP Activity	# of Crop Kits	# Vegetable Kits	# of Fishing Kits	Activity Description (free text)	Activity status	Quantity (MT distributed, # of livestock treated/vaccinated)
	No.						

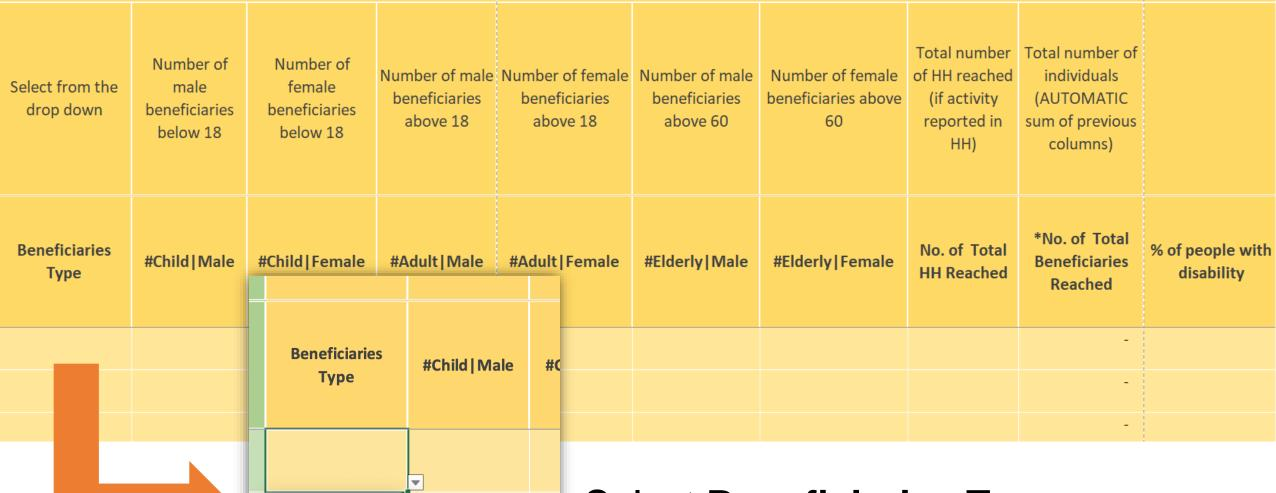




For IN-KIND FOOD DISTRIBUTIONS or LIVESTOCK VACCINATION/ TREATMENT use this column to give details on total MT distributed or animals assisted

FOR WHOM

	For Whom								
Select from the drop down	Number of male beneficiaries below 18	Number of female beneficiaries below 18	Number of male beneficiaries above 18	Number of female beneficiaries above 18	Number of male beneficiaries above 60	Number of female beneficiaries above 60	Total number of HH reached (if activity reported in HH)	Total number of individuals (AUTOMATIC sum of previous columns)	
Beneficiaries Type	#Child Male	#Child Female	#Adult Male	#Adult Female	#Elderly Male	#Elderly Female	No. of Total HH Reached	*No. of Total Beneficiaries Reached	% of people with disability
								-	
								-	
								-	



Host Community
Internally Displaced

Returnees

Refugees Mixed Select **Beneficiaries Type** from the drop down menu

Select from the drop down	Number of male beneficiaries below 18	Number of female beneficiaries below 18	Number of male beneficiaries above 18	Number of female beneficiaries above 18	Number of male beneficiaries above 60	Number of female beneficiaries above 60	Total number of HH reached (if activity reported in HH)	Total number of individuals (AUTOMATIC sum of previous columns)	
Beneficiaries Type	#Child Male	#Child Female	#Adult Male	#Adult Female	#Elderly Male	#Elderly Female	No. of Total HH Reached	*No. of Total Beneficiaries Reached	% of people with disability
			Å		ħ			+ - · × ÷ -	Ġ

Please provide disaggregated numbers for your beneficiaries

Select from the drop down	Number of male beneficiaries below 18	Number of female beneficiaries below 18	Number of male beneficiaries above 18	Number of female beneficiaries above 18	Number of male beneficiaries above 60	Number of female beneficiaries above 60			
Beneficiaries Type	#Child Male	#Child Female	#Adult Male	#Adult Female	#Elderly Male	#Elderly Female	No. of Total HH Reached	*No. of Total Beneficiaries Reached	% of people with disability

CO1: PROVIDE FOOD ASSISTANCE

provide number of beneficiaries that received the assistance



The sum will be calculated automatically based on individuals' columns

For Whom Total number Total number of Number of Number of Number of male Number of female Number of female Number of male of HH reached individuals Select from the male female beneficiaries beneficiaries beneficiaries beneficiaries above (if activity (AUTOMATIC beneficiaries beneficiaries drop down above 18 above 18 above 60 60 reported in sum of previous below 18 below 18 HH) columns) *No. of Total No. of Total % of people with Beneficiaries #Child | Male #Child|Female #Adult | Male #Adult|Female #Elderly | Male #Elderly | Female **Beneficiaries HH Reached** disability Type Reached

CO2: ENHANCE EMERGENCY FOOD PRODUCTION


KITS: provide number of households that received the assistance

For	Wh	om
-----	----	----

Select from the drop down	Number of male beneficiaries below 18	Number of female beneficiaries below 18	Number of male beneficiaries above 18	Number of female beneficiaries above 18	Number of male beneficiaries above 60	Number of female beneficiaries above 60	Total number of HH reached (if activity reported in HH)	Total number of individuals (AUTOMATIC sum of previous columns)	
Beneficiaries Type	#Child Male	#Child Female	#Adult Male	#Adult Female	#Elderly Male	#Elderly Female	No. of Total HH Reached	*No. of Total Beneficiaries Reached	% of people with disability
								-	

CO2: ENHANCE EMERGENCY FOOD PRODUCTION

 LIVESTOCK TREATMENT/ VACCINATION: leave blank and provide numbers in last column of "what"



Select from the drop down	Number of male beneficiaries below 18	Number of female beneficiaries below 18	Number of male beneficiaries above 18	Number of female beneficiaries above 18	Number of male beneficiaries above 60	Number of female beneficiaries above 60	Total number of HH reached (if activity reported in HH)	Total number of individuals (AUTOMATIC sum of previous columns)	
Beneficiaries Type	#Child Male	#Child Female	#Adult Male	#Adult Female	#Elderly Male	#Elderly Female	No. of Total HH Reached	*No. of Total Beneficiaries Reached	% of people with disability
								-	

CO2: ENHANCE EMERGENCY FOOD PRODUCTION

 SEED FAIRS: provide number of households that received the assistance



Select from the drop down	Number of male beneficiaries below 18	Number of female beneficiaries below 18	Number of male beneficiaries above 18	Number of female beneficiaries above 18	Number of male beneficiaries above 60	Number of female beneficiaries above 60	Total number of HH reached (if activity reported in HH)	Total number of individuals (AUTOMATIC sum of previous columns)	
Beneficiaries Type	#Child Male	#Child Female	#Adult Male	#Adult Female	#Elderly Male	#Elderly Female	No. of Total HH Reached	*No. of Total Beneficiaries Reached	% of people with disability
								-	

CO3: TRAININGS

provide number of beneficiaries that attended the training



CASH

Cash					
Select from the drop down	Select from the drop down	Select from the drop down	Indicate the total transfer value in USD per HHs	Select from the drop down	Select from the drop down
Delivery Modality	Cash Conditionality	Cash Restriction	Cash Transfer/Voucher Value per household (USD)	Cash delivery mechanism	Frequency

Fill in this part if you implemented cash activities, for instance:

- Unconditional Cash/Voucher food assistance
- Cash for Assets
- Conditional cash transfer
- Seed Fairs
- VSLAs & Small grants

WHERE & WHEN

	Where		When
Select from the drop down	Select from the drop down		Select from the drop down
*State	*County	Payam (s)	Reporting Month

List activities
by **COUNTY**,
and if possible
by payam

FOR ACTIVITES LASTING BEYOND THE REPORTING MONTH, IN SECTION "FOR WHOM" PLEASE PROVIDE THE **NUMBERS FOR GIVEN** REPORTING MONTH

Partner Info FSL-C focal person name Partner contact person Partner contact person name Partner contact person email Remarks telephone number

Finally please provide your contact details, so that we can reach out to you if needed

