Zimbabwe: Monthly FS Response Dashboard - Food Assistance

March 2023



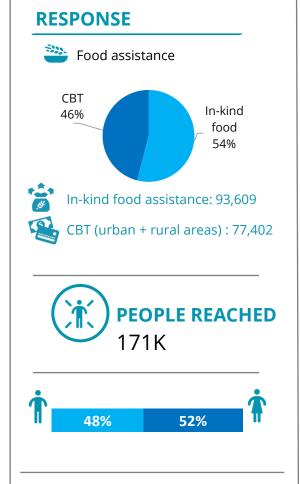
The ZIMVAC report of 2022 projected that 3.8 million individuals shall be food insecure at the height of the lean season (January to March 2023). Government and development partners have collaborated to cover 100% of the food-insecure population, and successfully completed the lean season assistance by the 31st of March. While the government has covered the bulk of the caseload, this report reflects only the contribution of the food security cluster members.

Collectively, in March 2023, FSLC partners reported delivery of food assistance to 171,000 individuals (including refugees) through both cash-based transfers and in-kind interventions. The average value of the cash transfer per person was US\$12 and enabled vulnerable urban and rural households to supplement their food requirements in December. The basic food basket for in-kind interventions had cereals, pulses, oil and corn-soya blend where nutritional interventions were necessary.

COUNTRY RESPONSE MAP Centenary/ Rushinga Mount. Darwin Karoi Bindura-Mashon Makonde Gokwe North ADRA Victoria Harar RATAGOAL Sanyati Urban Chegutu Gokwe South Gokwe South Kadoma Urban Hwange Urban Mutasa Lupane Chikomba WFP(Caritas) WFP(WV) Redcliff Gweru Bubi Tsholotsho Chimaniman Shurugw BriawaWEP(WV), WFP(HQZ) BulawayoCA Chipinge Urban Zvishav Zaka Umzingwane Plumtree # of beneficiaries (Caritas) WFP(TDH) Mangwe Gwanda Food assistance Chiredzi Urban <10,000 WFP(WV) 10,001 - 30,000 Chiredzi 30,001 - 50,000 Beitbridge >70,000 WFP(Plan

March 2023 Reporting Organizations/Implementing Partners

ADRA Zimbabwe, Caritas Zimbabwe, Christian Care, DanChurchAid, GOAL, Mercy Corps, Plan International, Terre des Hommes Italia, World Food Programme



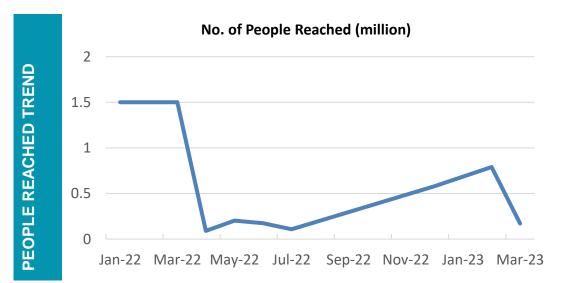
KEY PARTNERS







Organisation	People
	Reached
WFP	112,643
GOAL	34,772
DCA	12,000
Mercy Corps	8,680
ADRA	2,736
Christian Care	180



The Government data is included from January to March 2022



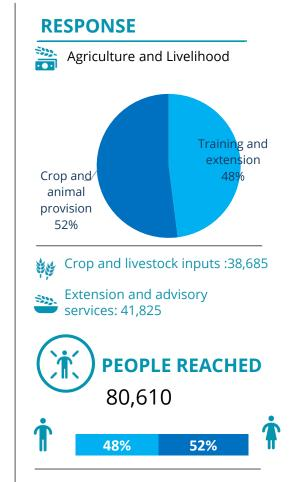
Concurrently, FSLC partners reported reaching 80,610 beneficiaries were supported with agricultural and livelihood assistance. Assistance focused on providing farmers with training to support crop pest management, post-harvest handling, storage and processing. Provision of small livestock and other inputs / materials as (e.g., hatcheries continued to support restocking, improved breeding's as well as related trainings.

Lastly, extension officers and farmers received training, extension and advisory services with a focus on good agriculture practices with emphasis on climate-smart agriculture.

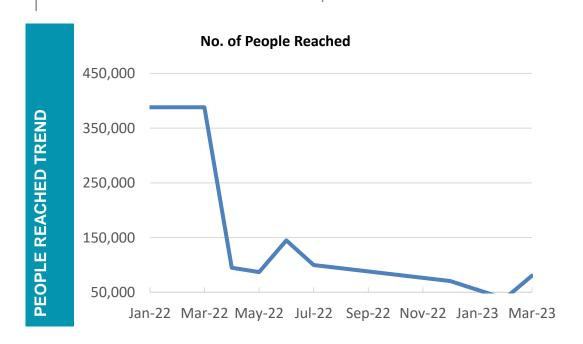
COUNTRY RESPONSE MAP ACF(NAZ) Chegutu Urban Chegu Marondera Urbar Tsholotsho Chipinge Urba Urban # of beneficiaries Agricultue and livelihoods Gwanda < 3000 ACF(NAZ) 6,001 - 9,000 Chiredzi 9,001 - 12,000 >12,000

March 2023 Reporting Organizations/Implementing Partners

Action Against Hunger(ACF), ADRA Zimbabwe, Mercy Corps, Norwegian People's Aid, Nutrition Action Zimbabwe, POAZ, Save the Children







NPA

POAZ

2,510

1,520