Syria: Sector Objective 1 – Food Assistance Dashboard

SO 1: To Scale-up and sustain minimum food consumption needs through life-saving and life-sustaining food assistance.

Oct 2023

Required

USD \$2 B

As of 13/12/2023

16%

1%

14%

69%

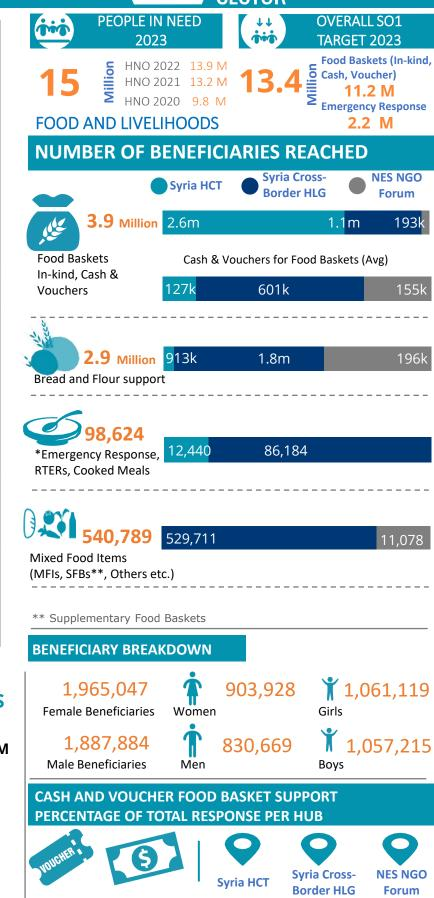
Percentage coverage of C&V across hubs

17%

Gap

USD \$1.37 B

Lordin Al-Hasakeh Aleppo Ar-Ragga Idleb Hama Deir-ez-Zor Homs Rural Damascus Damascus Beneficiaries by Sub-District: Food assistance reach Ouneitra coverage percentage of reach against HRP targets Dar'a AstSweida Above 100% 1% - 25% Zero Coverage 51% - 100% Areas with no or 26% - 50% limited population Esri, HERE, Garmin, (c) OpenStreetMap contributors, and the GIS us er community **PARTNERS RESPONSE AGAINST TARGET HRP 2023** Dar'a **FUNDING STATUS** \$ 26 (Inc.: WFP, UNRWA) Quneitra Idleb 12 3 Received 11 Ar-Ragga USD \$631.5 M ■ INGO ■ National NGO UN Red Cross Al-Hasakeh 58% The above are reporting partners. Deir-ez-Zor



WHOLE OF SYRIA (WoS)

DD SECURITY

* Syria Emergency Page on: http://fscluster.org/syria * Contact: info.wos@fscluster.org

HRP Partners

Food Baskets

Beneficiaries

Food Baskets

Beneficiaries

Non-HRP Partners

3,767,954

84,977

HRP partners: 20

Aleppo

Tartous

Homs

Lattakia

Damascus

Hama

As-Sweida

36%

34%

33%

27%

24%

23%

Rural Damascus

Syria: Sector Objective 2 & 3 – Livelihoods Ass. Dashboard Jan – Dec 2023

WHOLE OF SYRIA (WoS)

OVERALL SO 2 & 3

TARGET 2023

Sector Obj. 2 Target

5.8 M Sector Obj. 3 Target

1.5 M

NES NGO

Forum

5,198

295

7,053

3,285

2.677

8,010

24

133,484

133,071

NES NGO

Forum

4%

Boys

Percentage coverage of C&V across hubs

2,909,288

Beneficiaries Reached

Syria Cross-

Border HLG

16,579

15,466

53,209

5.211

)D SECURITY

Million

.3

PEOPLE IN NEED

2023

FOOD AND LIVELIHOODS

484,881

HHs

HHS

HHs

Cumulative HHs Reached

27,268 HHs

27.410 HHs

186,134 HHs Animal treatment and

Income Generating

234,541 HHs

Provision of Services

Agriculture inputs

Small-scale Food Production

Livestock Asset Restoration

vaccination

8,075

Activities

Infrastructure

Rehabilitation

187

1,267

HNO 2021 13.2 M HNO 2020 9.8 M HNO 2019 9.0 M

NUMBER OF HOUEHOLDS REACHED

Syria HCT

5,491

972

<mark>4,</mark>891

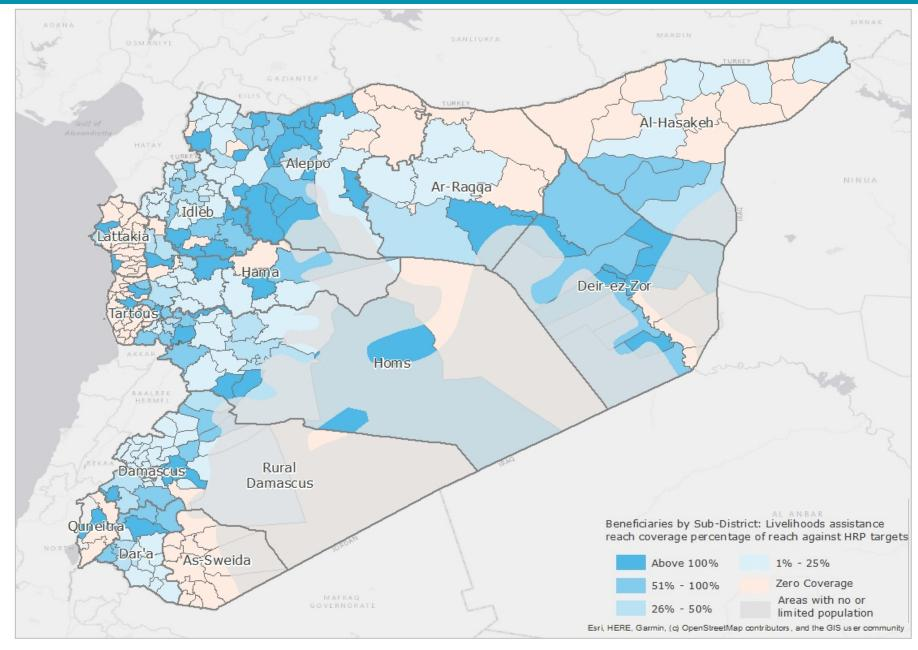
129,640

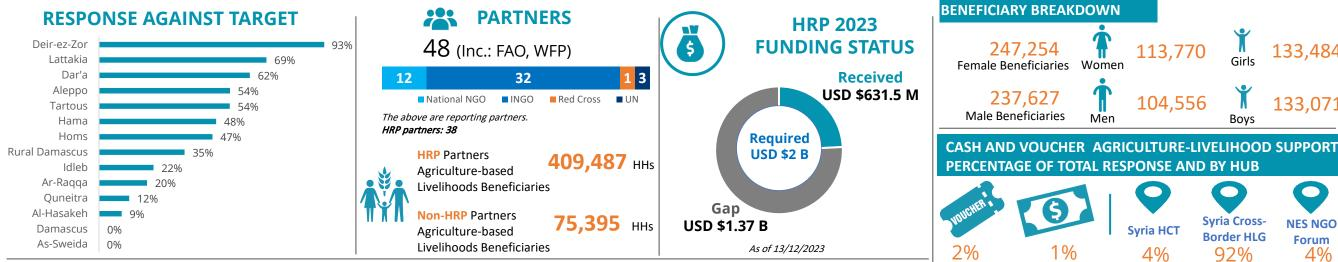
226,531

163

iii

SO 2: Support self-reliance of affected households by protecting and building productive assets and restoring or creating income generating opportunities to save and sustain lives. SO 3. To improve communities' resilience and capacity to sustain households' livelihoods by improving linkages with value chain through the light rehabilitation of productive and economic infrastructure





* Syria Emergency Page on: http://fscluster.org/syria * Contact: info.wos@fscluster.org